Fe-Ni ALLOYS IN A UNIQUE ANTARCTIC METEORITE: YAMATO-791694

R. B. Scorzelli¹, R. A. Pereira¹, C. A. C. Perez¹ and A. A. R. Fernandes²

¹Centro Brasileiro de Pesquisas Físicas, Rua Xavier Sigaud 150, 22290–180 Rio de Janeiro, Brazil ²Instituto Militar de Engenharia, Praça Gen. Tiburcio 80, 22290–270 Rio de Janeiro, Brazil

Abstract: Phase composition and structure of iron-nickel alloys in Y-791694 are discussed and compared to other non-Antarctic Ni-rich ataxites using the results obtained by Mössbauer spectroscopy and X-ray diffraction.

1. Introduction

Yamato-791694 (Y-791694) is an Antarctic iron meteorite classified as an ataxite (Yanai, 1979) whose uniqueness is due to the composition. The high concentrations of Ni (35%) and other elements, as Cu, In, Sn, Sb, Pb and Bi (Shimamura et al., 1991) are among the highest of all known iron meteorites. The average Ni composition, similar to Santa Catharina and Twin City meteorites, is the one in which Fe-Ni alloys present the structural and magnetic Invar anomalies. Due to the slow cooling in their asteroidal bodies, iron meteorites are important as indicators of phase transformations which occur in Fe-Ni alloys. In the Invar composition range, Fe-Ni alloys may undergo segregation and/or ordering (depending upon Ni content) provided that the conditions favor atomic diffusion. Since the discovery of the ordered phase obtained by irradiation (Paulevé et al., 1962), it has been observed that alloys in the Invar region (30%-50% Ni), when subjected to irradiation, separate into two phases, one ferromagnetic and the other paramagnetic, both with fcc structure.

The ordered phase with L1₀ superstructure was observed for the first time in 1962 in neutron irradiated Fe-Ni alloys. The tetragonal distortion of the superstructure L1₀ has its origin in an electric field gradient at the level of the iron atoms of the alloy. This gives rise to a Mössbauer spectrum that is singular among the Fe-Ni alloys, because it presents a typical asymmetry, that results from a relatively small quadrupolar interaction with the ⁵⁷Fe nucleus, superimposed on a large magnetic interaction of the ferromagnetic alloys.

Investigations by Mössbauer spectroscopy of taenite fields from meteorites of different chemical groups have disclosed differences in the state of order of tetrataenite (ordered Fe-Ni 50/50 alloy with superstructure $L1_0$) which may be attributed to different cooling histories below $\sim 350^{\circ}$ C. Since taenite fields containing tetrataenite

occur in the majority of the meteorites, including ordinary chondrites, pallasites, mesosiderites and iron meteorites, Mössbauer spectroscopy turns out to be a very powerful method to study cooling rates of meteorites below ~350°C. These cooling rates might give important information about genetic relations between the meteorites and provide new information upon their origin.

This paper presents preliminary results of our investigation on phase composition and structure of iron-nickel alloys in Y-791694 compared to previous results obtained with non-Antarctic Ni-rich ataxites using Mössbauer spectroscopy (MS), scanning electron microscopy (SEM), energy dispersive X-ray analysis (EDS) and X-ray diffraction (XRD).

2. Experimental

Thin slices of the Y-791694 meteorite were cut with a precision saw, carefully avoiding submitting the sample to thermal stresses. Absorbers for Mössbauer measurements were prepared by polishing the slices to a thickness of about $70 \mu m$. The spectra were recorded with a $^{57}CO/Rh$ source in a conventional spectrometer.

The lattice parameters were determined by refinement with the Rietveld method applied to X-ray diffraction patterns obtained in a powder diffractometer with Bragg-Brentano focalization geometry operating in a step mode. The counting time per step was 10 s in the angular range $20^{\circ} \le 2\theta \le 100^{\circ}$, using Cu radiation ($\lambda = 1.5418 \,\text{Å}$) and a quartz monocromator plane (1011).

Scanning electron microscopy (SEM) was performed using a JEOL JSM-U3 working at 20 kV coupled to a Tracor Northern (model 5500) energy dispersive X-ray spectrometer (EDS). Sample compositions were determined using a computer program in the EDS software package based on ZAF technique.

3. Results and Discussion

The Mössbauer spectrum at room temperature of a thin slice of the Y-791694 indicates the presence of at least two Fe-Ni alloy phases, a major one corresponding to a Ni-rich disordered taenite and a small amount of α or α_2 -bcc alloy (Fig. 1). However, due to the broad linewidths typical of disordered alloy, the best fit of the spectra was obtained using a distribution of hyperfine fields, with a maximum of the distribution curve at $\sim 300 \, \text{kOe}$ with hyperfine parameters typical of a $\sim 40\%$ Ni disordered taenite.

X-ray diffraction pattern (Fig. 2) indicates the presence of a fcc Fe-Ni alloy (space group Fm3m) with lattice parameter $a_0 = 3.6001 \pm 0.001$ Å corresponding to the disordered taenite and a bcc Fe-Ni alloy with $a_0 = 2.873 \pm 0.003$ Å in lower proportion.

EDS analysis showed a Ni distribution \sim 40% Ni and local enrichment of P in some regions, probably due to the presence of schreibersite. EDS mapping of the components is in progress to determine the location of P in the Ni distribution.

In the Invar composition range, the slow cooled iron meteorites contain a

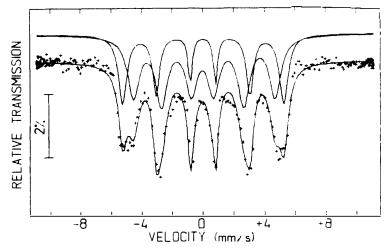


Fig. 1. Mössbauer spectrum of a thin slice of the Y-791694 meteorite.

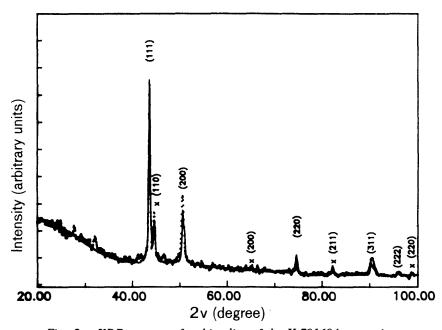


Fig. 2. XRD pattern of a thin slice of the Y-791694 meteorite.

cloudy zone structure composed of an ordered tetrataenite phase and a surrounding honeycomb phase poorer in Ni either of a γ or α -phase. This microstructure results from a spinodal reaction below 350°C (REUTER et al., 1988; GOLDSTEIN et al., 1990) and has been characterized using a variety of electron optical techniques in Santa Catharina (~35% Ni) and Twin City (~30% Ni) meteorites (ZHANG et al., 1990). The presence of tetrataenite was investigated by XRD and MS in several Ni-rich ataxites and was detected in both meteorites Santa Catharina and Twin City (SCORZELLI and DANON, 1985, 1990), possibly in San Cristobal (~25% Ni) (DANON et al., 1985) and is absent Lime Creek (~29% Ni) and Tishomingo (~32% Ni). ZHANG et al. (1990) found important differences between Santa Catharina and Twin City. The Mössbauer results showed that the bulk of Twin City contains about 50% of tetrataenite similar to Santa Catharina, however the hyper-

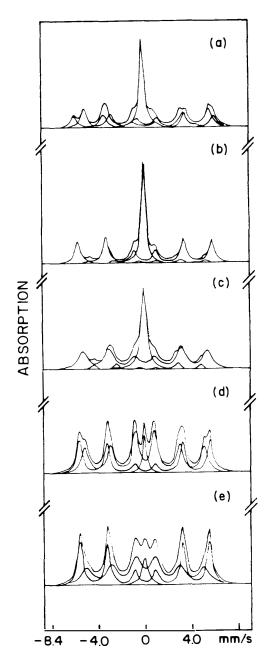


Fig. 3. Conversion electron Mössbauer spectroscopy (CEMS) of Ni-rich ataxites: a) Santa Catharina; b) Twin City; c) San Cristobal; d) Lime Creek; e) Tishomingo.

fine parameters (hyperfine field and quadrupolar interaction) suggest a degree of long range ordering smaller than that observed in Santa Catharina (SCORZELLI and DANON, 1990).

Although the Ni content is similar in these meteorites, important differences were noticed between Lime Creek, Tishomingo and the others, as can be seen in Fig. 3. A detailed microstructural study of the Thishomingo meteorite done by IVES et al. (1978) gives good reasons to expect differences in Mössbauer spectra between Tishomingo and other meteorites of similar bulk Ni contents.

The presence of the ordered phase Fe-Ni 50/50 with L1₀ superstructure in S. Catharina, Twin City (Fig. 4) and San Cristobal indicates that phase decomposition has occurred at low temperatures since the ordering reaction proceeds below

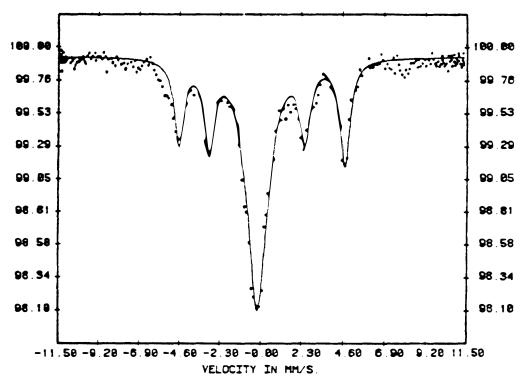


Fig. 4. Mössbauer spectrum of a thin slice of the Twin City meteorite.

~320°C. The different proportions of ordered phase and different degree of ordering between them is probably related to their Ni content and to different reactions that can take place at very low temperatures.

The Mössbauer spectra of Lime Creek and Tishomingo shows that segregation has occurred but ordering has been affected. The quadrupole splitting typical of the ordered phase is absent in these meteorites, indicating that the Fe-Ni 50/50 is not ordered. The disordered ferromagnetic taenite can be attributed to a destruction of the ordered superstructure. Both Lime Creek and Tishomingo meteorites show metallographic evidences of a shock event (Buchwald, 1975; IVES et al., 1978), whereas no evidence for shock has been reported for San Cristobal, Twin City and Santa Catharina meteorites.

In the case of the Antarctic Ni-rich ataxite Y-791694, in spite of the high nickel content, the Mössbauer spectrum showed a completly different phase composition. The results obtained up to now suggest that the main component corresponds to a fully disordered Fe-Ni alloy with ~40% Ni, which can be an indication of a fast cooling rate for this meteorite. However, since Mössbauer spectroscopy is a bulk property measurement, detailed microstructure observations are required in order to have a better understanding of the phase composition and structure of this complex system.

Acknowledgments

We thank NIPR curator Dr. K. YANAI for the opportunity to study this

meteorite. We are grateful to D. T. GOMES for technical support on SEM/EDS analysis.

References

- Buchwald, V. F. (1975): Handbook of Iron Meteorites. Berkeley, University of California Press, 768–772.
- DANON, J., SCORZELLI, R. B. and GALVÃO da SILVA, E. (1985): Fe-Ni alloy phases in iron meteorites of high Ni content. Meteoritics, 20, 632.
- GOLDSTEIN, J. I., WILLIAMS, D. B., ZHANG, J. and CLARKE, R. S., Jr. (1990): Invar alloys: Information from the study of iron meteorites. Physical Metallurgy of Controlled Expansion Invar-type Alloys, ed. by K. C. RUSSEL and D. F. SMITH. 67–83.
- IVES, L. K., KASEN, M. B., SCHRAMM, R. E., RUFF, A. W. and REED, R. P. (1978): A microstructural study of the Tishomingo meteorite. Geochim. Cosmochim. Acta, 42, 1051–1066.
- PAULEVÉ, J., DAUTREPPE, D., LAUGIER, J. and NEEL, L. (1962): Établissement d'une structure ordonnée Fe-Ni par irradiation aux neutrons. C. R. Acad. Sci. Paris, 254, 965.
- REUTER, K. B., WILLIAMS, D. B. and GOLDSTEIN, J. I. (1988): Low temperature phase transformations in the metallic phases of iron and stony-iron meteorites. Geochim. Cosmochim. Acta, 52, 617–626.
- Scorzelli, R. B. and Danon, J. (1985): Mössbauer spectroscopy and X-ray diffraction studies of Fe-Ni order-disorder process in a 35% Ni meteorite (Santa Catharina). Phys. Scripta, 32, 143-148.
- Scorzelli, R. B. and Danon, J. (1990): Microstructure of the Santa Catharina meteorite. Physical Metallurgy of Controlled Expansion Invar-type Alloys, ed. by K. C. Russel and D. F. Smith. 85-100.
- SHIMAMURA, T., HONDA, M., NAGAI, H. and YOSHIOKA, Y. (1991): Elemental distributions of unique iron meteorite Yamato 791694 by SIMS. Papers Presented to the 16th Symposium on Antarctic Meteorites, June 5-7, 1991. Tokyo, Natl Inst. Polar Res., 79-81.
- YANAI, K. (1979): Catalog of Yamato Meteorites. Tokyo, Natl Inst. Polar Res., 188 p.
- ZHANG, J., WILLIAMS, D. B., GOLDSTEIN, J. I. and CLARKE, R. S., Jr. (1990): Electron microscopy study of the iron meteorite Santa Catharina. Meteoritics, 25, 167–175.

(Received July 5, 1993; Revised manuscript received January 20, 1994)